

41-7136





**VALVE REGULATED LEAD ACID BATTERY** FOR BROADBAND STANDBY POWER APPLICATIONS



### **FEATURES & BENEFITS**

- Broadband
- WIFI
- Traffic Management

**APPLICATIONS** 

• Reserve Power Systems

- Flame-arresting one-way pressurerelief vent for safety and long life.
- Thermally welded case-to-cover bond Multicell design for ease of installation to ensure a leak-proof seal.
- · Thick positive plate design for maximum service float life.
- Case and cover of high-impact polypropylene.
- Removable carrying handles.
- · Gas recombination efficiency of up to 99% for freedom from electrolyte maintenance.

- Designed to meet full published ratings at initial start-up installation
- and maintenance.
- UL-recognized component.
- Gelled electrolyte for superior float service life and thermal management.

# 12 Volts - 86 Ampere Hour Capacity @ 20 Hour Rate

Discharge in Hours	.25	.50	1.00	2.00	3.00	4.00	5.00	6.00	7.00	8.00	10.00	12.00	20.00	24.00	48.00	72.00	100.00
Amp-Hr Capacity	33.9	45.5	55.9	65.6	70.5	73.6	75.9	77.6	79.0	80.2	82.0	83.3	86.0	87.7	91.0	92.5	93.6

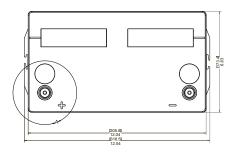
#### **BBG-165RT - Specifications**

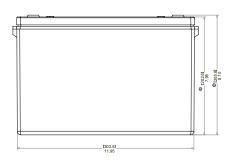
Cells	Voltage	Weight	Maximum Discharge	Short Circuit	Ohms Imped.		
Per Unit	Per Unit		Current	Current	60 Hz (Ω)		
6	12.84	63 lbs. (29 kg)	800 Amps	2300 Amps @ 0.1 sec	0.0055 Ohms		

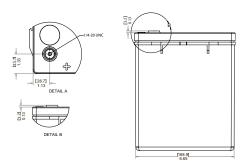
41-7136/1213/CD www.cdtechno.com



41-7136







All dimensions in inches and (millimeters). All dimensions are for reference only Contact a C&D Representative for complete dimensional information.

Capacity	86.0 Ah @ 20 hour rate to 1.75 volts per cell @ 77°F (25°C)
Operating Temperature Range	Discharge; -40°F (-40°C) to + 160°F (71°C), Charge; -10°F (-23°C) to+ 140°F (60°C) with temperature compensation
Recommended Operating Temperature Range	+ 74°F (23°C) to +80°F (27°C)
Float Charging Voltage	13.5 to 13.8 VDC/unit Average at 77°F (25°C)
Recommended Maximum Charging Current Limit	C <sub>20</sub> /5 Amperes (17.2 amperes)
Maximum AC Ripple (Charger)	0.5 % RMS or 1.5% P-P of float charge voltage recommended for best results.  Maximum AC ripple voltage allowed = 1.4% RMS (4% P-P)  Maximum AC ripple current allowed = 4.3 amperes RMS (C <sub>20</sub> /20)
Self Discharge	Dynasty Broadband batteries may be stored for up to 6 months at 77°F (25°C) and then a freshening charge is required. For higher temperatures the time interval will be shorter.
Accessories	Inter unit connectors, and racks are available.
Terminal	Threaded copper alloy insert terminal to accept 1/4-20 UNC bolt
Terminal Hardware Torque	110 inlbs. (12.4 n-m).

# Constant Current Discharge Ratings - Amperes @ 77°F (25°C) to 1.75 Volts per cell

Amperes	5	10	15	20	25	30	35	40	45	50
Run Time (Minutes)	1022	480	305	218	165	134	111	93	80	70

# Constant Current Discharge Ratings - Amperes @ 77°F (25°C)

Operating Time to End Point Voltage (in hours)

End Point					•					`							
Volts/Cell	.25	.50	1.00	2.00	3.00	4.00	5.00	6.00	7.00	8.00	10.00	12.00	20.00	24.00	48.00	72.00	100
1.75	135.6	91.0	55.9	32.8	23.5	18.4	15.2	12.9	11.3	10.0	8.20	6.90	4.30	3.70	1.90	1.29	0.94
1.80	126.3	87.5	54.6	32.2	23.1	18.1	14.9	12.7	11.1	9.90	8.10	6.80	4.30	3.60	1.87	1.27	0.92
1.85	112.7	80.0	51.1	30.7	22.1	17.4	14.4	12.3	10.7	9.50	7.80	6.60	4.10	3.50	1.81	1.23	0.90
1.90	96.0	68.8	44.7	27.5	20.1	16.0	13.3	11.3	9.90	8.80	7.30	6.20	3.90	3.30	1.68	1.14	0.83

Note: Batteries to be mounted with 0.5 in. (1.25 cm) spacing minimum and free air ventilation. Specifications subject to change without notification.



1400 Union Meeting Road P.O. Box 3053 • Blue Bell, PA 19422-0858 (215) 619-2700 • Fax (215) 619-7899 • (800) 543-8630 customersvc@cdtechno.com www.cdtechno.com Any data, descriptions or specifications presented herein are subject to revision by C&D Technologies, Inc. without notice. While such information is believed to be accurate as indicated herein, C&D Technologies, Inc. makes no warranty and hereby disclaims all warranties, express or implied, with regard to the accuracy or completeness of such information. Further, because the product(s) featured herein may be used under conditions beyond its control, C&D Technologies, Inc. hereby disclaims all warranties, either express or implied, concerning the filness or suitability of such product(s) for any particular use or in any specific application or arising from any course of dealing or usage of trade. The user is solely responsible for determining the suitability of the product(s) featured herein for user's intended purpose and in user's specific application.